### A5 EMBOSSED HARDBACK WEEKVIEW

Here is a guide for the A5 Wirobound covers we use at TOAD Diaries. This temaplate allows you to get the files laid out correctly so when production starts we can be confident we get the best results.

This temaplte enables you to design your covers to the right correct scale, postioning and bleed

#### FINISHED CUT SIZE 148 x 210

Creative:

jacob@toaddiaries.co.uk

Accounts: chris@toaddiaries.co.uk




OUARTO / EXEC CUSTOM SUMENIE AS

#### **GREAT RESULTS IN 3 EASY STEPS**


STEP 1:

Download the guide



STEP 2:

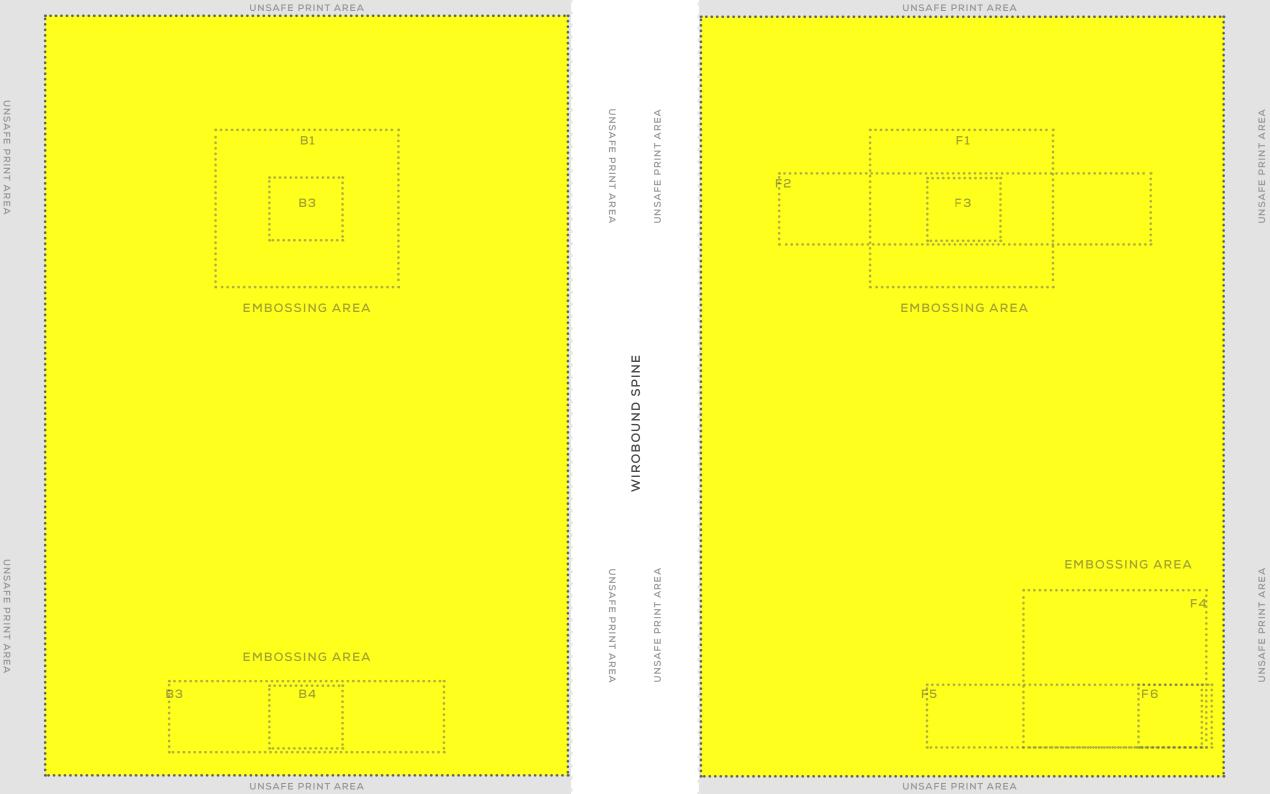
Overlay your design and check the prin/cut areas



STEP 3:

Export and send you final print ready design to us









RECORD BOOK



## GLOSSARY

#### Bleed

This is the area around all print work which will be cut off during production to make sure the artwork runs to the edge of the page

#### Print Safe Area

This is the area which can garuenteed to be visable and correctly positioned

#### **Print Unsave Area**

Is the area that can sometimes be slightly effected by the cut process so no logos or immportant imagery should be in this area

#### Emboss

This is the function of applying Blind or Foil lettering or logos to the cover of a book

#### **Emboss Area**

These are the areas we recommed for logo and text embossing

### THE TOAD<sup>®</sup>HUB

# CONTACT

Creative: Jacob@toaddiaries.co.uk

Accounts: Chris@toaddiaries.co.uk

#### **TOAD DESIGN GROUP:**

TEL: +44(0)14844 400232

Unit 2, Sherwood Road, Armytage Industrial Estate Brighouse West Yorkshire United Kingdom HD6 1QG

